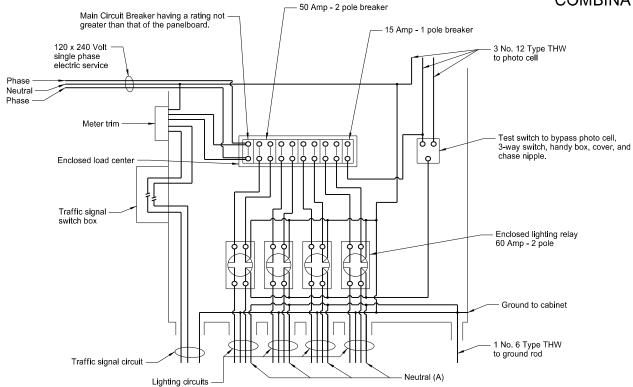
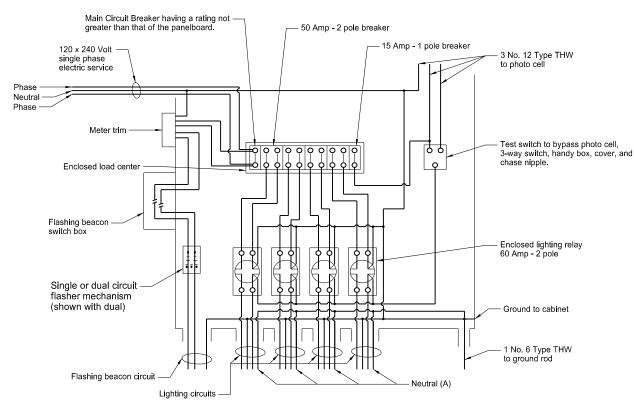
COMBINATION FEED POINT DETAILS



Combination Lighting and Signal Feed Point Type IV



Combination Lighting and Flashing Beacon Feed Point Type IV

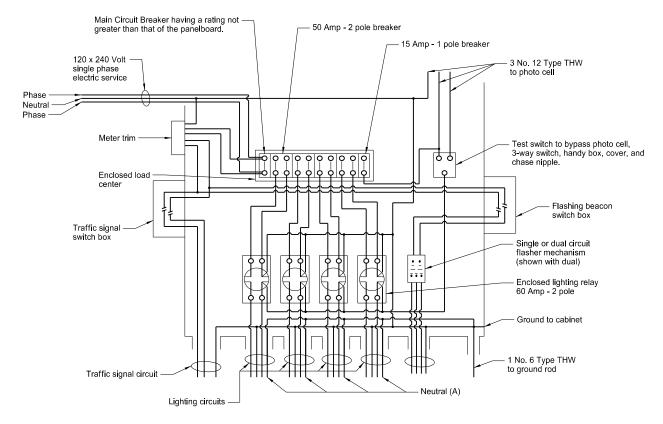
No

Install Type I feed point similar to Type IV, except with one electrical circuit, one 50 Amp - 2 pole breaker, and one lighting relay, normally open.

Install Type II feed point similar to Type IV, except with two electrical circuits, two 50 Amp - 2 pole breakers, and two lighting relays, normally open.

Install Type III feed point similar to Type IV, except with three electrical circuits, three 50 Amp - 2 pole breakers, and three lighting relays, normally open.

(A) Install when festoon circuits are required



Combination Lighting, Signal, and Flashing Beacon Feed Point Type IV

NORTH DAKOTA DEPARTMENT OF TRANSPORTATION		
	10-8-13	
	REVISIONS	
DATE	CHANGE	
	Updated to active voice. New Design Engineer PE Stamp.	

This document was originally issued and sealed by Kirk J Hoff,
Registration Number PE-4683,
on 8/28/19 and the original document is stored at the North Dakota Department of Transportation