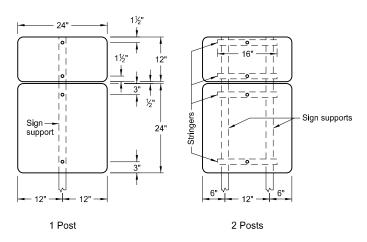
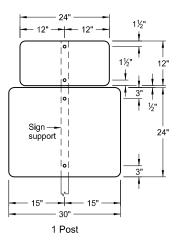
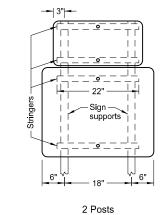
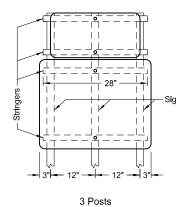
SIGN PUNCHING, STRINGER AND SUPPORT LOCATION DETAILS - ROUTE MARKER SIGNS



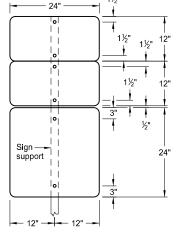
ASSEMBLY NO. 371



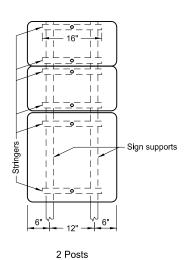


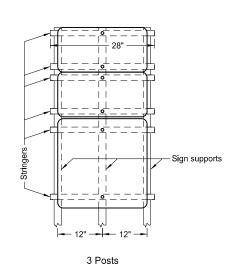


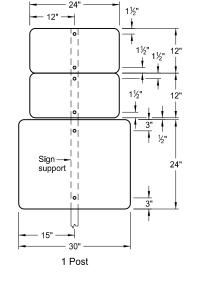
ASSEMBLY NO. 372

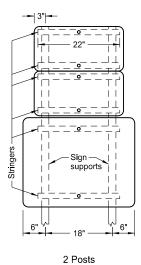


1%'



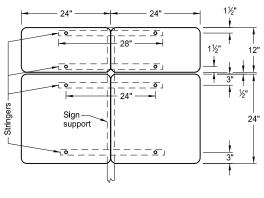




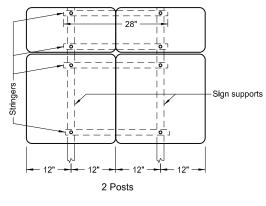


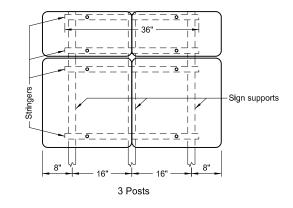
1 Post











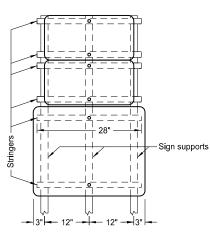
ASSEMBLY NO. 375

D-754-51

Notes:

- 1. Use 0.100 inch minimum thickness sign backing material.
- 2. Use 1½"x1½" perforated square tube stringers.
- 3. Punch holes round for %" bolt.

Sign supports



3 Posts

ASSEMBLY NO. 374

NORTH DAKOTA DEPARTMENT OF TRANSPORTATION		-
8-22-12		This document was originally
REVISIONS		issued and sealed by
	CHANGE Updated notes to active voice, New Design Engineer PE Stamp.	Kirk J Hoff, Registration Number PE- 4683, on 9/04/19 and the original document is stored at the North Dakota Department of Transportation