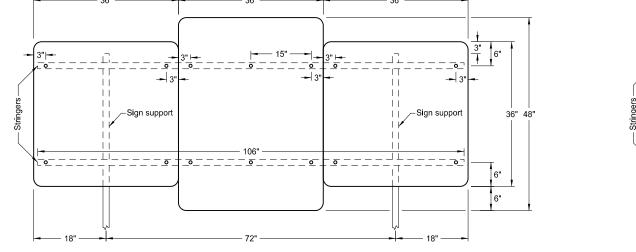
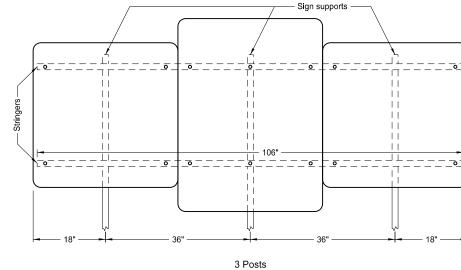
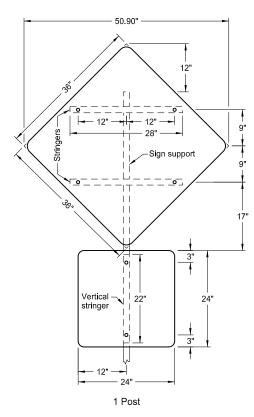
SIGN PUNCHING, STRINGER AND SUPPORT LOCATION DETAILS REGULATORY, WARNING AND GUIDE SIGNS

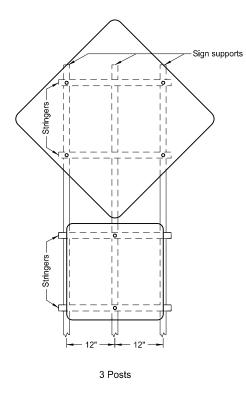




ASSEMBLY NO. 78



2 Posts



ASSEMBLY NO. 80

D-754-45

Notes:

- 1. Use 0.100 inch minimum thickness sign backing material.
- 2. Use $1\frac{1}{2}$ "x $1\frac{1}{2}$ " perforated square tube stringers.
- 3. Punch holes round for %" bolt.



| NORTH DAKOTA | |
|------------------------------|---|
| DEPARTMENT OF TRANSPORTATION | |
| 8-22-12 | |
| REVISIONS | |
| DATE | CHANGE |
| 8-30-18 | Updated to active voice & added Assembly 80 dimension. |
| 9-04-19 | New Design Engineer PE Stamp |
| | |
| | |
| | |
| | |
| | |
| | |
| | |
| | |

| This document was originally | |
|------------------------------|--|
| issued and sealed by | |
| Kirk J Hoff, | |
| Registration Number | |
| PE-4683, | |
| on 9/04/19 and the original | |
| document is stored at the | |
| North Dakota Department | |
| of Transportation | |
| | |