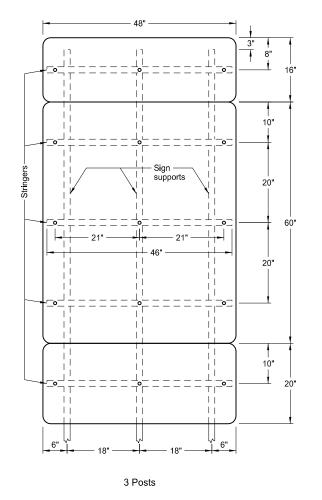
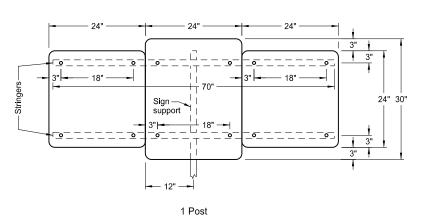
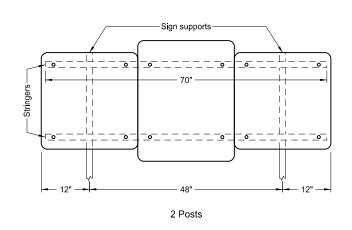
SIGN PUNCHING, STRINGER AND SUPPORT LOCATION DETAILS REGULATORY, WARNING AND GUIDE SIGNS

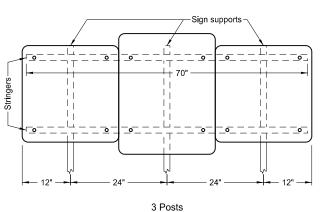
Notes:

- 1. Use 0.100 minimum thickness sign backing material.
- 2. Use 1½"x1½" perforated square tube stringers.
- 3. Punch holes round for $\frac{3}{8}$ " bolt.









ASSEMBLY NO. 76 ASSEMBLY NO. 77

NORTH DAKOTA DEPARTMENT OF TRANSPORTATION	
8-22-12	
REVISIONS	
DATE	CHANGE
	Updated notes to active voice. New Design Engineer PE Stamp.

This document was originally issued and sealed by Kirk J Hoff,
Registration Number PE-4683,
on 9/04/19 and the original document is stored at the North Dakota Department of Transportation