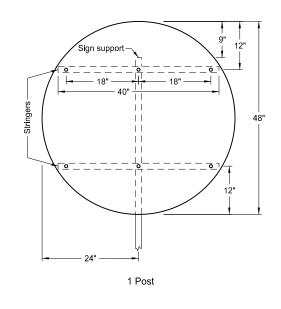
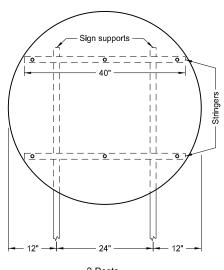
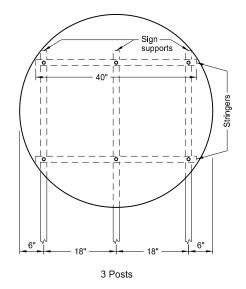
SIGN PUNCHING, STRINGER AND SUPPORT LOCATION DETAILS REGULATORY, WARNING AND GUIDE SIGNS



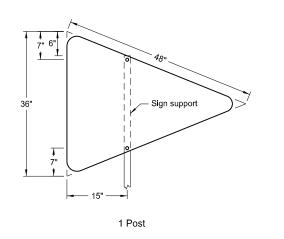


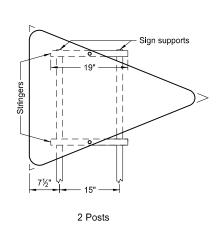


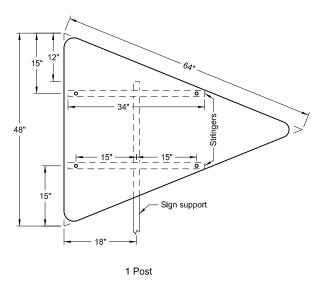
ASSEMBLY NO. 64

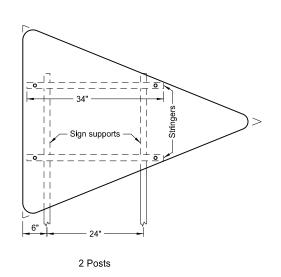
2 Posts

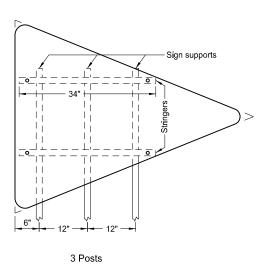
- 1. Use 0.100 inch minimum thickness sign backing material.
- 2. Use 1½"x1½" perforated square tube stringers.
- 3. Punch holes round for \%" bolt.





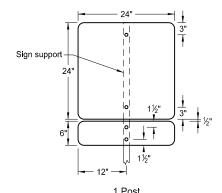


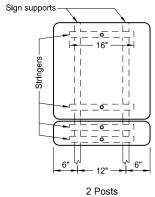




ASSEMBLY NO. 65

ASSEMBLY NO. 66





ASSEMBLY	NO	6.
ASSEMBLI	NO.	U

NORTH DAKOTA		
DEPARTMENT OF TRANSPORTATION		
8-22-12		
REVISIONS		
DATE	CHANGE	
	Updated notes to active voice. New Design Engineer PE Stamp.	

This document was originally issued and sealed by Kirk J Hoff, Registration Number PE-4683, on 8/30/19 and the original document is stored at the North Dakota Department of Transportation