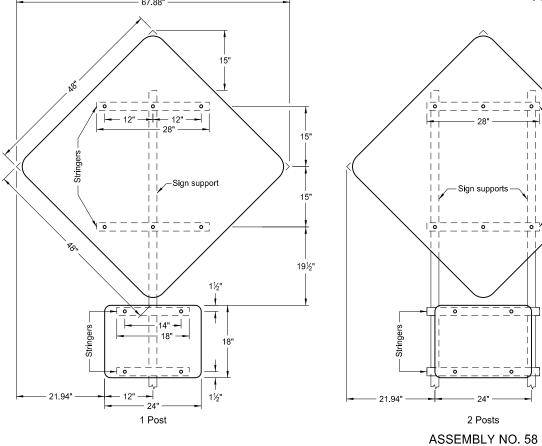
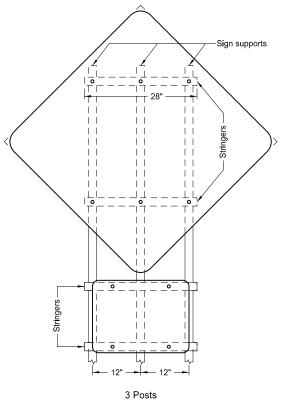
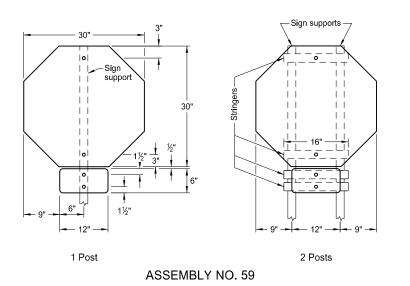
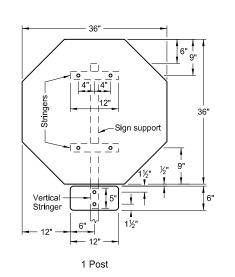
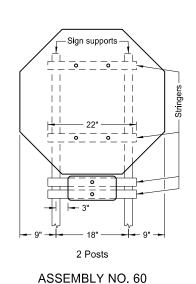
SIGN PUNCHING, STRINGER AND SUPPORT LOCATION DETAILS REGULATORY, WARNING AND GUIDE SIGNS

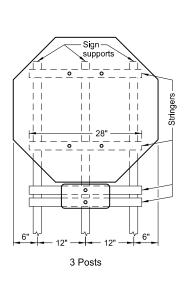


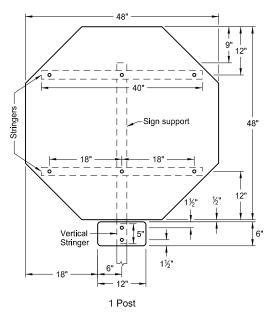


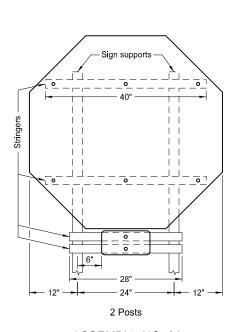


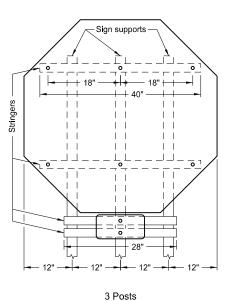












ASSEMBLY NO. 61

| Notes: |
|--------|
|--------|

- 1. Use 0.100 inch minimum thickness sign backing material.
- 2. Use 1½"x1½" perforated square tube stringers.
- 3. Punch holes round for %" bolt.

| NORTH DAKOTA DEPARTMENT OF TRANSPORTATION | | |
|--|--|--|
| | 8-22-12 | |
| REVISIONS | | |
| DATE | CHANGE | |
| 8-30-18 8-30-19 | Updated to active voice & added Assembly 58 dimension. New Design Engineer PE Stamp. | |
| | | |

This document was originally issued and sealed by Kirk Hoff,
Registration Number PE- 4683,
on 8/30/19 and the original document is stored at the North Dakota Department of Transportation