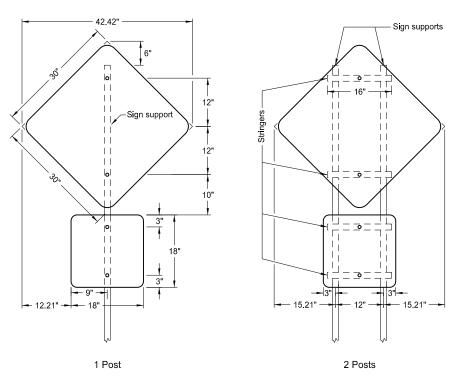
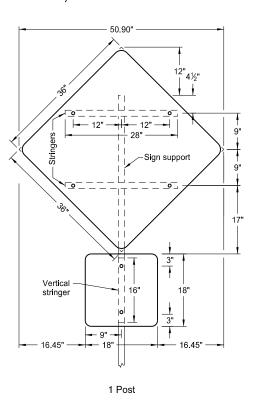
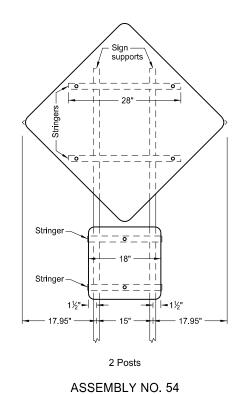
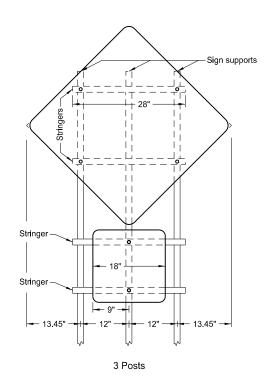
SIGN PUNCHING, STRINGER AND SUPPORT LOCATION DETAILS REGULATORY, WARNING AND GUIDE SIGNS

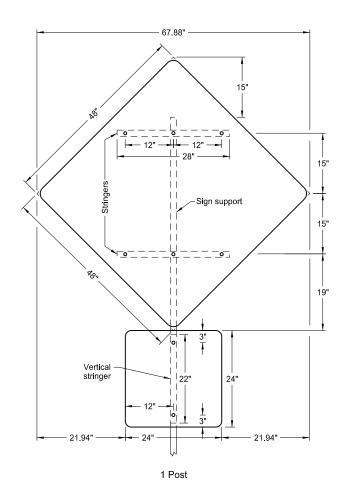


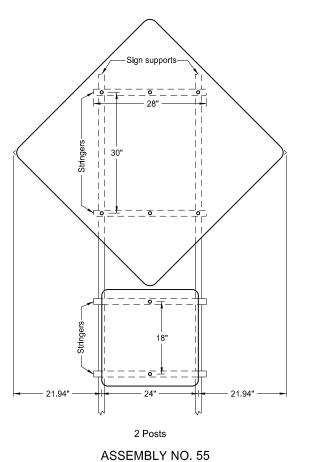


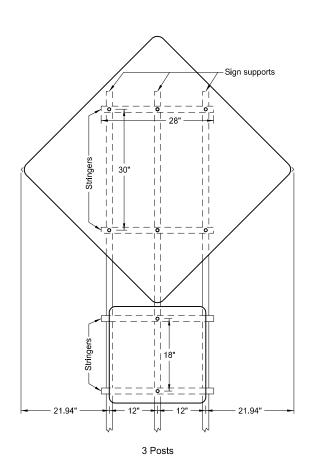




ASSEMBLY NO. 53







Notes:

- 1. Use 0.100 inch minimum thickness sign backing material.
- 2. Use 1½"x1½" perforated square tube stringers.
- 3. Punch holes round for %" bolt.

NORTH DAKOTA DEPARTMENT OF TRANSPORTATION	
9-25-12	
REVISIONS	
DATE	CHANGE
8-30-18	Updated to active voice & added Assembly 53, 54, & 55 dimension.
8-30-19	New Design Engineer PE Stamp.

This document was originally issued and sealed by Kirk J Hoff,
Registration Number PE- 4683,
on 8/30/19 and the original document is stored at the North Dakota Department of Transportation