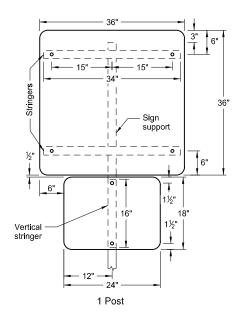
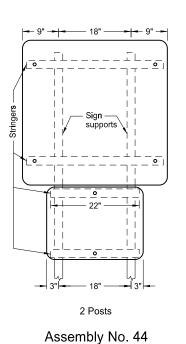
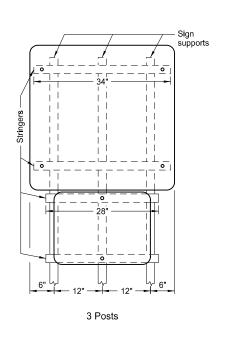
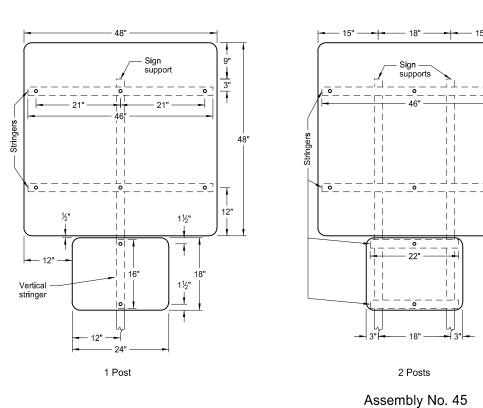
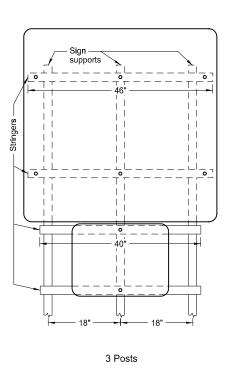
SIGN PUNCHING, STRINGER AND SUPPORT LOCATION DETAILS REGULATORY, WARNING AND GUIDE SIGNS

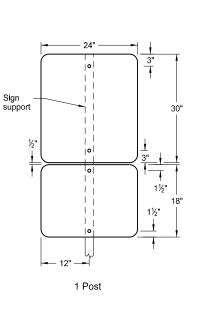


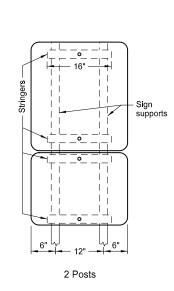


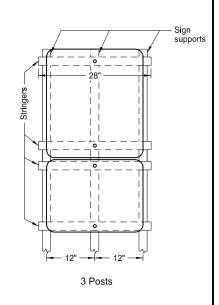












Assembly No. 46

	NORTH DAKOTA DEPARTMENT OF TRANSPORTATION 8-22-12	
	REVISIONS	
	DATE	CHANGE
	8-30-18 8-30-19	Updated note to active voice, New Design Engineer PE Stamp.

This document was originally issued and sealed by Kirk J Hoff, Registration Number PE-4683, on 8/30/19 and the original document is stored at the North Dakota Department of Transportation

Notes:

- 1. Use 0.100 inch minimum thickness sign backing material.
- 2. Use 1½"x1½" perforated square tube stringers.
- 3. Punch holes round for \%" bolt.